











LR5-54HTH 445~455M

23.3%

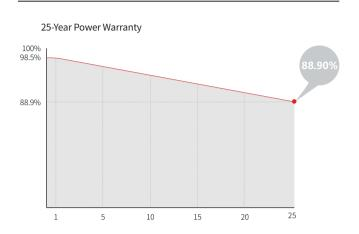
MAX MODULE

EFFICIENCY

0~3%
POWER
TOLERANCE


<1.5% FIRST YEAR POWER DEGRADATION 0.40% YEAR 2-25 POWER DEGRADATION

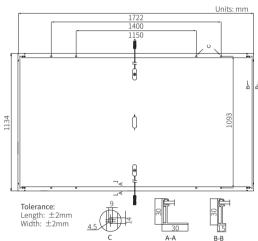
Additional Value



Mechanical Parameters

Cell Orientation	108 (6×18)			
Junction Box	IP68			
Output Cable	4mm², ± 1200 mm length can be customized			
Glass	Single glass, 3.2mm coated tempered glass			
Frame	Anodized aluminum alloy frame			
Weight	20.8kg			
Dimension	1722×1134×30mm			
Packaging	36pcs per pallet / 216pcs per 20' GP / 936pcs per 40' HC			





Electrical Characteristics	STC: AM1.5 1000W/m ² 2	25°C NOCT: AM1.5 8	300W/m ² 20°C 1m/s	Test uncertai	nty for Pmax: ±3%
Module Type	LR5-54HTH-445M	I LR5-54H	TH-450M	LR5-54H	TH-455M
Testing Condition	STC NOCT	STC	NOCT	STC	NOCT
Maximum Power (Pmax/W)	445 332	450	336	455	340
Open Circuit Voltage (Voc/V)	39.73 37.30	39.93	37.49	40.13	37.68
Short Circuit Current (Isc/A)	14.37 11.61	14.45	11.67	14.52	11.73
Voltage at Maximum Power (Vmp/V)	33.44 30.51	33.64	30.70	33.84	30.88
Current at Maximum Power (Imp/A)	13.31 10.90	13.38	10.95	13.45	11.02
Module Efficiency(%)	22.8	23	3.0	23	.3

Operating Parameters

Operational Temperature	-40°C ~ +85°C	
Power Output Tolerance	0 ~ 3%	
Voc and Isc Tolerance	±3%	
Maximum System Voltage	DC1500V (IEC/UL)	
Maximum Series Fuse Rating	25A	
Nominal Operating Cell Temperature	45±2°C	
Protection Class	Class II	
Fire Rating	UL type 1 or 2 IEC Class C	

Mechanical Loading

Front Side Maximum Static Loading	5400Pa
Rear Side Maximum Static Loading	2400Pa
Hailstone Test	25mm Hailstone at the speed of 23m/s

Temperature Ratings (STC)

Temperature Coefficient of Isc	+0.050%/°C
Temperature Coefficient of Voc	-0.230%/°C
Temperature Coefficient of Pmax	-0.290%/°C

